


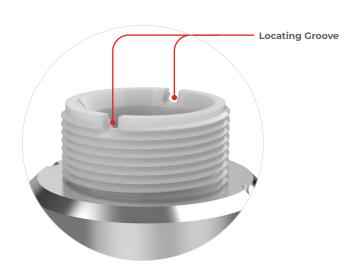
## Precision Integration with Stainless Steel Strength

The Truflo SWOL Weld-on Adapter is a specialized component designed for efficient integration with flow meters, providing a reliable solution for seamless connection to piping systems. This adapter features a stainless steel weldolet, ensuring robustness and durability in diverse industrial environments.

## **Features**


- Will Accept Signet<sup>®</sup> Type Flow Meter







TI Series Flow Meter with SWOL Adapter



## **Model Selection**

Pipe Size	Part Number
3"	SWOL3
4"	SWOL4
6"	SWOL6
8"	SWOL8
10"	SWOL10
12"	SWOL12

