## **PPT SERIES**

# Digital LED Pressure Transmitter | Switch



- LED Changes from Green to Red



#### **Product Description**

The Truflo® PPT Series is the Industry's most accurate and reliable Pressure Transmitter and Switch. The PPT Series is truly unique when it comes to pressure measurement in corrosive environments.

PPT Pressure Transmitters are a one-piece design and come equipped with a bright LED display that will change from green to red in any upset condition.

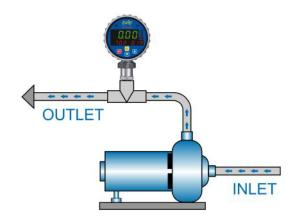
The PPT is equipped with a 4-20mA output + two (5 amp) Relays. This feature is excellent for pump protection to prevent pumps from running dry.

The PPT Series is available in PP, PVDF & 316 SS and are equipped with either a Ceramic or Stainless Steel sensing Diaphragm.

The NEMA 4X Enclosure and Polycarbonate faceplate gives the PPT a rugged, industrial design that allows it to stand up to the industry's most corrosive environments.

#### **Features**

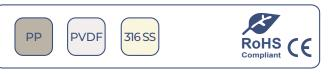
### **Pump Protection**



- Output to Alarm | Shut Off Pump

#### **LED Upset Condition Change**





© Icon Process Controls Ltd.

# **PPT SERIES**

# Digital LED Pressure Transmitter | Switch



### **Specifications**

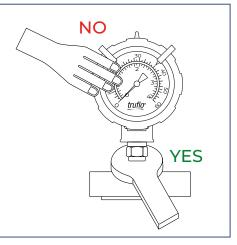
Mounting	Direct Mount   Bottom Connection
Process Connection	1/4" - 1/2" MNPT   1/2" FNPT
Power Supply	10-30 VDC
Accuracy	± 0.25%
Lens	High Impact Polycarbonate
Output	4-20mA + 2 Relays (5 amp)
Protection Class	IP66   NEMA 4X
Materials	PP   PVDF   316 SS

### **Installation Instructions**


Do not tighten by grasping the case of the gauge as this may cause damage. Always pressure test connections for leaks with water prior to use on chemical service

Before installing the PPT Series pressure gauge, ensure attention is given to the Process Liquid, Chemical Compatibility, Temperature, Vibration, Pressure Spikes, and other climatic and application conditions that may adversely affect the performance.

The user shall ensure that the correct gauge pressure range and the correct materials of construction are selected.



#### **Model Selection**



Pressure Range	Alarm Method	Transmitter Output	Material	Connection	Electrical
C1 = -14.5 - 14.5 Psi C10 = -14.5 - 145.0 Psi 10 = 0 - 145.0 Psi 100 = 0 - 1450 Psi (SS Only)	2x 5amp Relays(std) Suffix 'P' PNP Suffix 'N' NPN		<b>PP</b> - PP <b>PF</b> - PVDF <b>SS</b> - 316 SS	PP   PVDF F - ½" FNPT M - ½" MNPT 316 SS - ¾" MNPT	M12 Connection

© Icon Process Controls Ltd.